

Mediterranean Journal of Hematology and Infectious Diseases

Original Articles

Demographical, Viro-Immunological, Clinical and Therapeutical Characteristics of HIV-Infected Patients in an "Epidemiologically Unexplored" Region of Italy (Calabria Region): the CalabrHIV Cohort

Maria Concetta Postorino¹, Filippo Luciani², Carmelo Mangano³, Maria Stella Carpentieri³, Paolo Scerbo⁴, Armando Priamo⁴, Giuseppina Berardelli⁵, Roberto Marino⁶, Alfredo Vallone⁶, Nicola Serrao⁷, Vincenzo Pisani¹ Chiara Costa¹, Albano Terremoto², Giuseppe Foti³, Lucio Cosco⁴, Massimo Calderazzo⁵, Domenico Corigliano⁵, Preziosa Scordo¹, Alessio Strazzulla¹, Carlo Torti¹ and the CalabrHIV Study Group

¹Infectious Diseases Unit, "Magna Graecia" University, Catanzaro

²Infectious Diseases Unit, "Annunziata" Hospital, Cosenza

³Infectious Diseases Unit, "Bianchi-Melacrino-Morelli" Hospital, Reggio Calabria

⁴Infectious Diseases Unit, "*Pugliese-Ciaccio*" Hospital, Catanzaro ⁵Infectious Diseases Unit, "*Giovanni Paolo II*" Hospital, LameziaTerme, Catanzaro ⁶Infectious Diseases Unit, "*Jazzolino*" Hospital, Vibo Valentia

⁷Infectious Diseases Unit, "San Giovanni di Dio" Hospital, Crotone

Competing interests: The authors have declared that no competing interests exist.

Abstract. Background and Objectives: HIV epidemics may differ among epidemiological contexts. We aimed at constructing an HIV clinical cohort whose main epidemiological, clinical and therapeutical characteristics are described (the CalabrHIV cohort, Calabria Region, Southern Italy).

Methods: The CalabrHIV Cohort includes all HIV patients on active follow-up in all infectious disease centers in the Calabria Region as at October 2014. All information was recorded in a common electronic database. Not-infectious co-morbidities (such as cardiovascular diseases, bone fractures, diabetes, renal failure and hypertension) were also studied.

Results: 548 patients (68% males; 59% aged <50 years) were included in the CalabrHIV cohort. Major risk factors were: sexual transmission (49%) and intravenous drug use (34%). 39% patients had HCV and/or HBV co-infection. Amongst 404 patients who had a complete clinical history, 34% were AIDS presenters and 49.3% had CD4 count ≤350/mm³ at HIV diagnosis. 83% patients on HAART had undetectable HIV-RNA. Hypertension was the most frequent comorbidity (21.5%). Multimorbidity was more frequent in >50 years old patients than in <50 years old ones (30% vs. 6%; p<0.0001). Co-morbidity was more frequent in HCV and/or HBV co-infected than in HIV mono-infected patients (46.6% vs. 31.7%: p=0.0006).

Conclusion: This cohort presentation study sheds light, for the first time, on HIV patients' characteristics in the Calabria Region. We showed that HIV-infected patients with chronic hepatitis were affected by concomitant not-infectious co-morbidities more than the HIV monoinfected individuals. New HCV treatments are therefore to be implemented in the co-infected population.

Published: October 8, 2015

Received: March 21, 2015

Accepted: September 13, 2015

This is an Open Access article distributed under the terms of the Creative Commons Attribution License (http://creativecommons.org/licenses/by/2.0), which permits unrestricted use, distribution, and reproduction in any medium, provided the original work is properly cited.

Citation: Postorino M.C., Luciani F., Mangano C., Carpentieri M.S., Scerbo P., Priamo A., Berardelli G., Marino R., Vallone A., Serrao N., Pisani V., Costa C., Terremoto A., Foti G., Cosco L., Calderazzo M., Corigliano D., Scordo P., Strazzulla A., Torti C., CalabrHIV Study Group. Demographical, viro-immunological, clinical and therapeutical characteristics of hiv-infected patients in an "epidemiologically unexplored" region of italy (Calabria Region): the CalabrHIV Cohort. Mediterr J Hematol Infect Dis 2015, 7(1): e2015054, DOI: http://dx.doi.org/10.4084/MJHID.2015.054

Correspondence to: Maria Concetta Postorino, InfectiousDiseases Unit, "*Magna Graecia*" University, Catanzaro. Tel: +39 0961 3647203; Fax: +39 0961 3647544; viale Europa, loc. Germaneto 88100 Catanzaro, Italy. E-mail: cettypostorino@gmail.com

Introduction. HIV infection may give diverse clinical manifestations, due to virus-related factors, but also to host-related conditions and psycho-social peculiarities. Therefore, epidemiological and clinical features of HIV-infected patients may be different across different countries and regions of the same country, so detailed regional analyzes are very important to identify health priorities of HIV patients.

Percentages of patients with HIV infection and/or with AIDS have been underrated in the Calabria Region. Major causes may be hypothesized: stigma and marginalization due to HIV diagnosis,¹the psychosocial fragility of HIV population, under-reporting of new HIV diagnoses. Moreover, in the Calabria Region, incidence, prevalence and characteristics of diseases (including HIV) are affected by a massive "health migration". Indeed, for a matter of reasons, many patients living in the Calabria Region choose to be followed in Hospitals located in the North and Centre of Italy.

In HIV patients also drug prescription can diverge from national guidelines on regional clinical practice.² Moreover, there are no available data regarding premature aging and not-infective co-morbidities in HIV-infected patients from the Calabria region.³

So, the aim of this study was to describe baseline characteristics of HIV population in active follow-up in the Calabria Region, in order to identify health priorities of patients and create a large regional prospective cohort including all HIV-infected patients (the CalabrHIV Cohort). Main epidemiological, clinical and therapeutical characteristics have been assessed for the first time in our region. Moreover, we wanted to explore in HIV-infected patients whether or not HCV or HBV co-infection was associated with higher percentages of not-infectious co- morbidities than HIV mono-infection.

Both HIV and HCV are associated with a wide range of co-morbidities.⁴⁻⁷ In particular, HIV-infected patients suffer from premature aging, putting them at risk of not-infectious co-morbidities at younger ages than the general population.^{3,4} Indeed, high levels of predictive biomarkers of inflammation typical of the great elderly people were found in young people with HIV infection.³ Previous cohort studies showed a greater risk of diabetes mellitus, acute myocardial infarction and cerebrovascular events in HIV-infected patients than in HIV-negative ones.⁸⁻¹² It is currently not demonstrated whether HCV or HBV co-infection may accelerate premature aging in HIV-infected patients, increasing rates of cardiovascular, metabolic and renal diseases in these subjects. In conclusion, the reasons leading to the study were:

- 1. To present a cohort profile of the CalabrHIV study group.
- 2. To focus on clinical characteristics of the enrolled patients, mainly the risk of comorbidities.

Materials and Methods. All the infectious diseases centers in the Calabria Region (Catanzaro, Vibo Valentia, Reggio Calabria, Cosenza, and Crotone) have merged their data to create a regional observational prospective cohort, so called CalabrHIV Cohort. Patients characteristics were collected in a common electronic database containing all epidemiological, demographic, virological, immunological, clinical and therapeutic information. Latest follow-up was available in October 2014.

Not-infectious comorbidities diagnosed until October 2014 were also recorded: cardiovascular diseases (defined as acute myocardial infarction, stroke, transient ischemic attack, angina pectoris, coronary bypass, angioplasty, chronic occlusive arterial disease), hypertension (defined as blood pressure \geq 140/90 mmHg or antihypertensive therapy), diabetes (fasting serum glucose ≥ 126 mg/dl or anti-diabetes therapy), renal failure (eGFR ≤60ml/min measured with CKD-EPI formula)¹³ and bone fractures. Multimorbidity was defined as >2 not-infectious comorbidities occurring in the same patient. For the analysis of not-infectious co-morbidities, patients were divided into four age groups: aged ≤40, between 41 and 50 years, between 51 and 60 years and >60 years.

Data were analyzed using common statistical descriptive procedures (with statistical significance: $p \le 0.05$).

Results. Five hundred forty-eight patients (68% males; 59% aged <50 years) on active follow-up as at October 2014 were included in the CalabrHIV Cohort. **Table 1** reports the main patients demographic, epidemiological and clinical characteristics. Major risk factors for HIV acquisition were sexual transmission (49%) and intravenous drug use (34%). About 40% patients had HCV and/or HBV co-infection.

AIDS and late presentation: Although a good virological response was ongoing (73% had undetectable HIV-RNA), the immunological status of patients, with a CD4 nadir <200/mm3, was still compromised. Only 42% of these patients had actual CD4 count >500/mm3). 404/548 patients had available data about AIDS at HIV diagnosis, of these 34% were AIDS presenters, and 49.3% had CD4 count \leq 350/mm3.

HAART prescription: 90% patients were on HAART and, among these, 83% had undetectable

	CalabrHIV (n=548)
Qualitative variables	%
Gender	
- Males	68
Age classes	
- ≤40 years	24
- 41-50 years	35
- 51-60 years	33
- >60 years	8
Risk factors for HIV acquisition	
- Intravenous drug use	34
- Sexual transmission	49
- Other/unknown	17
Actual CD4+/mm ³ classes	
- <350	20.5
- 350-500	17.3
- >500	60.2
- Unknown	2
HIV-RNA (copies/ml)	
- Detectable	26
- Undetectable	74
HAART prescription	90
Co-infections	
- HCV Ab+	32
- Chronic HBsAg carriers	5
- Chronic HBsAg carriers/HCV Ab+	2
Quantitative variables	
Mean age (SD)	47 (10)
Nadir CD4+/ mm ³ mean (SD)	243 (204)
Actual CD4+/mm ³ mean (SD)	637 (392)
Median HIV RNA copies/ml (range)	33 (20-160,000)

SD: standard deviation

HIV-RNA. A huge diversity in HAART prescription was noticed: 92% first-line HAART included ≥ 3 different drugs. Only 5% first line prescriptions included <3 antiretroviral drugs but, amongst the currently ongoing regimens, 15% included <3 drugs as simplification regimens. 49% patients actually in mono-/ dual- therapy vs. 40% patients actually in HAART had a nadir CD4 <200/mm3. Actual HIV RNA was <50 copies/ml in 81% patients receiving mono-/ dual- therapy and in 83% of patients on HAART. The actual CD4 T cell count was >500/mm3 in 60% patients receiving mono-/ dual- therapy and in 62% patients on HAART.

Study of not infectious co-morbidities: Median value of not infectious comorbidities per patient was 0.58

(range 0-4). 21.5% patients had at least one comorbidity. None of the patients had five, not infectious comorbidities. Hypertension was the most frequent disease (21.5% patients) followed by cardiovascular diseases (11.5%), renal failure (10%) and diabetes (10%) (**Figure 1**). Multimorbidity was more frequently found higher in >50 years old patients than in \leq 50 years old (30% *vs.* 6%; p<0.0001) (**Figure 2**).

Patients were ranked into two groups: HIV monoinfected patients (61%) and HIV patients co-infected with HCV and/or HBV (39%).

Table 2 shows main epidemiological, clinical and demographic characteristics of HIV mono-infected patients and HIV patients coinfected with HCV and/or HBV. Co-infected patients were significantly older [mean age 49 years (SD 8.7) *vs.* 46 years (SD 12.7);

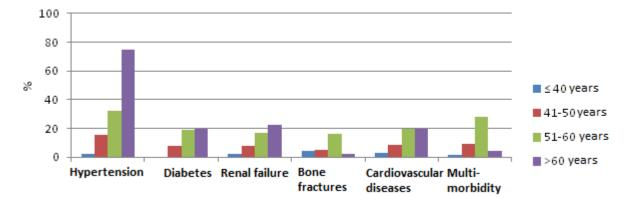


Figure 1. Not-infectious co-morbidities (%) by age classes

Table 2. Patients characteristics (HIV positive patients vs.HIV patients co-infected with viral hepatitis).

	HIV (n=338)	HIV/HBV/HCV (n=210)	P value
Qualitative variables (%)			
Gender			
- Males	64	77	<0.0001*
- Females	36	23	
Age classes			
- ≤40 years	30	14	< 0.0001*
- 41-50 years	34	38	0.4209
- 51-60 years	26	44	< 0.0001*
- >60 years	10	4	0.0121
Risk factors			
- Intravenous drug use	16	69	< 0.0001*
- Sexual transmission	75	23	< 0.0001*
- Other/unknown	9	8	0.9677
Actual CD4+/mm ³ classes			
- <350	17.5	27.5	0.0047*
- 350 - 500	24.2	18.5	0.0791
- >500	58.3	54	0.1866
HIV-RNA (copies/ml)			
- Undetectable	73	75	0.7949
- Detectable	27	25	
AIDS	21	39	< 0.0001*
Multi-morbidity			
Age ≤40 years	7.5	10	0.4281
Age 41-50 years	26	39.5	0.0293
Age 51-60 years	46	70	0.0037
Age >60 years	92	54	0.0026
Bone fractures (%)	5.2	9	0.0701
Quantitative variables			
Mean age (SD)	46 (12.4)	49 (8.7)	0.0003*
Mean CD4+/mm ³ nadir (SD)	431 (188)	231 (172)	0.1897
Mean actual CD4+/mm ³ (SD)	579 (390)	649 (451)	0.2260

Undetectable HIV-RNA: <34 copies/ml

SD: standard deviation

(*) indicates variables with statistical significance (p \leq 0.05)

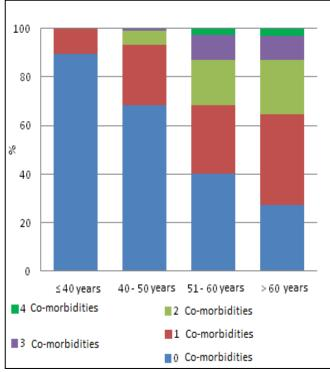


Figure 2. Multi-morbidity (% by age classes) in CalabrHIV cohort.

p=0.0003] and more frequently had AIDS than monoinfected ones (39% vs. 21%; p<0.0001). Although not statistically significant, nadir and actual CD4 T cell values were lower in co-infected patients than in monoinfected ones.

Multimorbidity rate was higher in patients aged \geq 50 years with HCV and/or HBV co-infection than in HIVmono-infected (70% vs. 46%; p=0.0037). A increased significance in the difference due to multimorbidity was found in age groups starting from 40 years (39.5% *vs.* 26%; p=0.0293), although difference was even inverse at >60 years of age (54% *vs.* 92%; p=0.026) (**Figure 3a-b**). There was a difference in bone fractures rates between HIV mono-infected patients and patients with HCV and/or HBV co-infection at a borderline significance value (5.2% *vs.* 9%; p=0.07).

Discussion. This paper describes, for the first time, the main epidemiological and clinical features of HIV patients in the Calabria Region. This large number of patients with HIV infection, included in our study, suggests that the HIV/AIDS epidemics in the Calabria Region is more important than currently believed. More than 500 patients were on active follow-up, notwithstanding that the last estimates of National Institute of Health reported the lowest incidence of new HIV diagnoses among Italian regions in Calabria (0.2/100,000 inhabitants in 2012, 1.4/100,000 in 2013).¹⁴ As previously suggested, underreporting, under-testing due to the fear of stigma and marginalization, and the health migration phenomenon to areas of the North/Centre of Italy may be some causes of this bias.¹

Main demographic and clinical characteristics of CalabrHIV Cohort may be compared with other national cohorts. In particular, patients of CalabrHIV Cohort are older (patients age was mainly up to 40 years old) than patients belonging to the Italian MASTER Cohort (mean age 38.5 years old).¹⁵

This datum may be due to selection bias since patients ofolder age may be those less prone to migration. Alternatively, it may reflect a later diagnosis

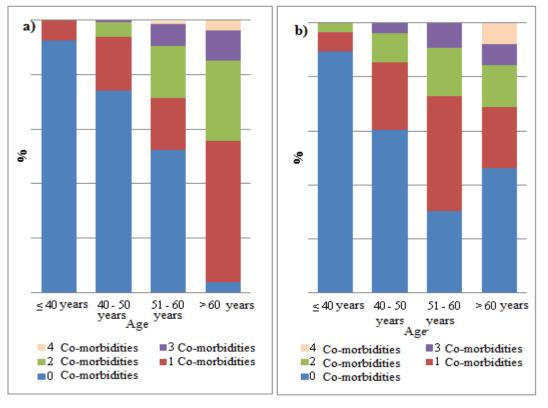


Figure 3. a) % Multi-morbidity in HIV mono infected patients; b) % Multi-morbidity in HIV patients co-infected with viral hepatitis

(i.e., HIV infection is discovered later in life). However, our data are consistent with national estimates; that reported a progressive increase in mean age of patients diagnosed with HIV/AIDS in Italy.¹⁴

Percentages of late presenters in the CalabrHIV Cohort were similar to those reported recently in Europe and Italy.¹⁶⁻¹⁹ About one third HIV patients in Europe were late presenters.¹⁹ Data from the Italian AIDS Registry from 1982 to 2011 showed a progressively increased proportion of AIDS diagnoses in patients aged >49 years in the latest years.¹⁸ Older patients with AIDS were more frequently males, late testers and diagnosed with AIDS in more recent years than younger patients.¹⁸ Rates of late presentation may vary by country, by nationality and by transmission patterns. As reported in a recent international study, rates of AIDS diagnosis within three months from HIV diagnosis in Italy was 14.5%.¹⁷ In Italy people, presenting late acquired infection more frequently by heterosexual contact, whereas, in other countries, greater rates of late presenters were reported among intravenous drug users.¹⁷ Late presentation was associated with a higher rates of AIDS and mortality, in particular during the first year after HIV diagnosis.¹ Moreover, patients presented late showed a greater risk of HAART not-adherence, drug toxicity, disease progression and death with respect to patients who presented earlier.²⁰

National guidelines may be interpreted and applied differently in different regional contexts. National HIV/AIDS guidelines do not recommend mono-/ dual-therapy as standard regimens.²¹ At present, a valuable percentage of patients in the CalabrHIV cohort is treated with <3 drugs (15%) and their viro-immunological profiles are similar to that of patients on HAART. Viro-immunological results in our patients are consistent with those recently published.²²

HIV infection accelerates the normal process of aging.³ Previous studies showed a higher prevalence of not infectious comorbidities (such as diabetes mellitus) and a greater relative risk of acute myocardial infarction in HIV-infected patients compared with HIV-negative ones.⁸⁻¹⁰Also, risk of cerebrovascular diseases was higher in patients with HIV infection.¹²At the same time, previous cohort studies do not explain the possible current association between HIV infection and other risk factors of not infectious co-morbidities (such as smoking, obesity, or family related risk).^{11,12,23}

Prevalence of not-infectious comorbidities and

References:

- Mahajan, A.P., et al., Stigma in the HIV/AIDS epidemic: a review of the literature and recommendations for the way forward. AIDS, 2008. 22 Suppl 2: p. S67-79. <u>http://dx.doi.org/10.1097/01.aids.0000327438.13291.62</u>
 PMid:18641472 PMCid:PMC2835402
- Palella, F.J., et al., Mortality in the highly active antiretroviral therapy era: changing causes of death and disease in the HIV outpatient study. J Acquir Immune DeficSyndr, 2006. 43(1): p. 27-

multimorbidity rate in CalabrHIV cohort were similar to those reported by *Guaraldi et al.*⁴ However, in that study, patients already diagnosed with lipodystrophy and/or metabolic diseases were included, whereas, in the CalabrHIV Cohort, HIV population may be more similar to the general.

It is important to highlight that comorbidities rate was significantly greater in HIV patients coinfected with HCV and/or HBV than in HIV mono-infected patients (46.6% vs. 31.7%: p=0.0006); this datum was not published yet. Also multimorbidity rate was higher in co-infected patients than in HIV-mono-infected ones. This effect was not driven by the oldest subjects since an increasing significance was found with the increase in age starting from 40 years. Hepatitis viruses co-infection may modify the natural history of HIV infections, further accelerating premature aging.24-26 Interestingly, difference in co-morbidity rates was even inverse (54% vs. 92%; p=0.026) at >60 years of age in our cohort, probably because of age-related risk diluted the impact of HCV and/or HBV co-infection in the elderly. In conclusion, our results suggest that a greater attention should be given to HIV co-infected patients, particularly to those of younger age. Since eradication of HCV was associated not only with prevention of liver-related morbidity and mortality²⁷ but also with prevention of not infectious events, treatment of HCV with the new drugs 28,29 should be implemented.

Aims of CalabrHIV Study Group are to continue prospective follow-up and patients' recruitment. Prevention and early detection of not infectious comorbidities are important, in particular in the younger ones. Treatment of HCV should be extended to patients infected with HIV with the aim of improving both liver and general conditions of patients.

Acknowledgments. In addition to the authors of this paper, CalabrHIV Cohort thanks all patients, doctors, nurses and collaborators of all participating centers: Infectious Diseases Unit, "Magna Graecia" University, Catanzaro; Infectious Diseases Unit, "Annunziata" Hospital, Cosenza; Infectious Diseases Unit, "Bianchi-Melacrino-Morelli" Hospital, Reggio Calabria; Infectious Diseases Unit, "Pugliese-Ciaccio" Hospital, Catanzaro, Infectious Diseases Unit, "Giovanni Paolo II" Hospital, LameziaTerme, Catanzaro, Infectious Diseases Unit, "Jazzolino" Hospital, Vibo Valentia, Infectious Diseases Unit, "San Giovanni di Dio" Hospital, Crotone.

> 34. <u>http://dx.doi.org/10.1097/01.qai.0000233310.90484.16</u> PMid:16878047

4. Guaraldi, G., et al., Premature age-related comorbidities among HIV-infected persons compared with the general population. Clin

Deeks, S.G., HIV infection, inflammation, immunosenescence, and aging. Annu Rev Med, 2011. 62: p. 141-55. <u>http://dx.doi.org/10.1146/annurev-med-042909-093756</u> PMid:21090961 PMCid:PMC3759035

Infect Dis, 2011. 53(11): p. 1120-6. http://dx.doi.org/10.1093/cid/cir627 PMid:21998278

- Hasse, B., et al., Strong Impact of Smoking on Multimorbidity and Cardiovascular Risk Among Human Immunodeficiency Virus-Infected Individuals in Comparison With the General Population. Open Forum Infect Dis, 2015. 2(3): p. ofv108. <u>http://dx.doi.org/10.1093/ofid/ofv108</u> PMid:26284258 PMCid:PMC4536331
- Lombo, B., et al., Prevalence of Metabolic Syndrome in Patients with HIV in the Era of Highly Active Antiretroviral Therapy. Conn Med, 2015. 79(5): p. 277-81. PMid:26245015
- 7. Soriano, V. and J. Berenguer, Extrahepatic comorbidities associated with hepatitis C virus in HIV-infected patients. CurrOpin HIV AIDS, 2015. 10(5): p. 309-15. <u>http://dx.doi.org/10.1097/COH.00000000000175</u> PMid:26132342
- Brown, T.T., et al., Antiretroviral therapy and the prevalence and incidence of diabetes mellitus in the multicenter AIDS cohort study. Arch Intern Med, 2005. 165(10): p. 1179-84. http://dx.doi.org/10.1001/archinte.165.10.1179 PMid:15911733
- Worm, S.W., et al., Risk of myocardial infarction in patients with HIV infection exposed to specific individual antiretroviral drugs from the 3 major drug classes: the data collection on adverse events of anti-HIV drugs (D:A:D) study. J Infect Dis, 2010. 201(3): p. 318-30. <u>http://dx.doi.org/10.1086/649897</u> PMid:20039804
- Triant, V.A., et al., Increased acute myocardial infarction rates and cardiovascular risk factors among patients with human immunodeficiency virus disease. J ClinEndocrinolMetab, 2007. 92(7): p. 2506-12. <u>http://dx.doi.org/10.1210/jc.2006-2190</u> PMid:17456578 PMCid:PMC2763385
- Rasmussen, L.D., et al., Myocardial infarction among Danish HIVinfected individuals: population-attributable fractions associated with smoking. Clin Infect Dis, 2015. 60(9): p. 1415-23. http://dx.doi.org/10.1093/cid/civ013
- Rasmussen, L.D., et al., Risk of cerebrovascular events in persons with and without HIV: a Danish nationwide population-based cohort study. AIDS, 2011. 25(13): p. 1637-46. <u>http://dx.doi.org/10.1097/QAD.0b013e3283493fb0</u> PMid:21646903
- 13. Levey, A.S., et al., A new equation to estimate glomerular filtration rate. Ann Intern Med, 2009. 150(9): p. 604-12. http://dx.doi.org/10.7326/0003-4819-150-9-200905050-00006 PMid:19414839 PMCid:PMC2763564
- Istituto Superiore di Sanità, Dati HIV ed AIDS. Novembre 2014: Notiziario ISS. p. 3-47.
- Torti C.et al., L'infezione da HIV in Italia dall'origine dell'epidemia ad oggi: lo studio di coorte MASTER, in Congresso SIMIT. Genova 26-29 ottobre 2014.
- Camoni, L., et al., Late presenters among persons with a new HIV diagnosis in Italy, 2010-2011. BMC Public Health, 2013. 13: p. 281. <u>http://dx.doi.org/10.1186/1471-2458-13-281</u> PMid:23537210 PMCid:PMC3616982
- Hall, H.I., et al., Late diagnosis and entry to care after diagnosis of human immunodeficiency virus infection: a country comparison. PLoS One, 2013. 8(11): p. e77763.

http://dx.doi.org/10.1371/journal.pone.0077763 PMid:24223724 PMCid:PMC3818378

- Camoni, L., et al., The continued ageing of people with AIDS in Italy: recent trend from the national AIDS Registry. Ann Ist Super Sanita, 2014. 50(3): p. 291-7. PMid:25292277
- Mocroft, A., et al., Risk factors and outcomes for late presentation for HIV-positive persons in Europe: results from the Collaboration of Observational HIV Epidemiological Research Europe Study (COHERE). PLoS Med, 2013. 10(9): p. e1001510. <u>http://dx.doi.org/10.1371/journal.pmed.1001510</u> PMid:24137103 PMCid:PMC3796947
- Celesia, B.M., et al., Late presentation of HIV infection: predictors of delayed diagnosis and survival in Eastern Sicily. Eur Rev Med PharmacolSci, 2013. 17(16): p. 2218-24. PMid:23893189
- Antinori, A., et al., Italian guidelines for the use of antiretroviral agents and the diagnostic-clinical management of HIV-1 infected persons. Update 2011. New Microbiol, 2012. 35(2): p. 113-59. PMid:22707127
- 22. Di Giambenedetto, S., et al., Safety and feasibility of treatment simplification to atazanavir/ritonavir + lamivudine in HIV-infected patients on stable treatment with two nucleos(t)ide reverse transcriptase inhibitors + atazanavir/ritonavir with virological suppression (Atazanavir and Lamivudine for treatment Simplification, AtLaS pilot study). J AntimicrobChemother, 2013. 68(6): p. 1364-72. <u>http://dx.doi.org/10.1093/jac/dkt007</u> PMid:23372058
- Rasmussen, L.D., et al., Risk of diabetes mellitus in persons with and without HIV: a Danish nationwide population-based cohort study. PLoS One, 2012. 7(9): p. e44575. <u>http://dx.doi.org/10.1371/journal.pone.004457</u>5 PMid:22984529 PMCid:PMC3440341
- 24. Konerman, M.A., et al., Fibrosis progression in human immunodeficiency virus/hepatitis C virus coinfected adults: prospective analysis of 435 liver biopsy pairs. Hepatology, 2014. 59(3): p. 767-75. <u>http://dx.doi.org/10.1002/hep.26741</u> PMid:24436062 PMCid:PMC3943751
- 25. Rockstroh, J.K., et al., Does hepatitis C viremia or genotype predict the risk of mortality in individuals co-infected with HIV? J Hepatol, 2013. 59(2): p. 213-20.
 - http://dx.doi.org/10.1016/j.jhep.2013.04.005 PMid:23583272
- 26. Sanmartín, R., et al., Progression of liver fibrosis in HIV/hepatitis C virus-coinfected individuals on antiretroviral therapy with early stages of liver fibrosis at baseline. HIV Med, 2014. 15(4): p. 203-12. <u>http://dx.doi.org/10.1111/hiv.12105</u> PMid:24245909
- Berenguer, J., et al., Sustained virological response to interferon plus ribavirin reduces non-liver-related mortality in patients coinfected with HIV and Hepatitis C virus. Clin Infect Dis, 2012. 55(5): p. 728-36. <u>http://dx.doi.org/10.1093/cid/cis500</u> PMid:22610932
- Afdhal, N., et al., Ledipasvir and sofosbuvir for previously treated HCV genotype 1 infection. N Engl J Med, 2014. 370(16): p. 1483-93. <u>http://dx.doi.org/10.1056/NEJMoa1316366</u> PMid:24725238
- Afdhal, N., et al., Ledipasvir and sofosbuvir for untreated HCV genotype 1 infection. N Engl J Med, 2014. 370(20): p. 1889-98. <u>http://dx.doi.org/10.1056/NEJMoa1402454</u> PMid:24725239